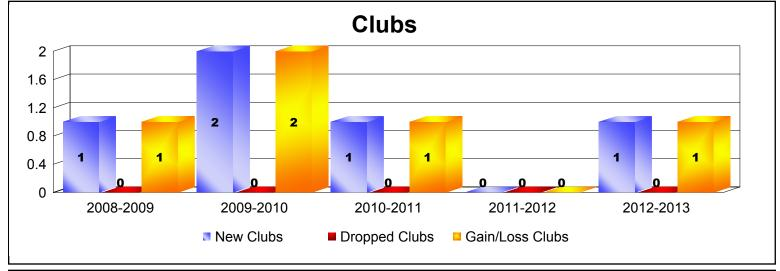
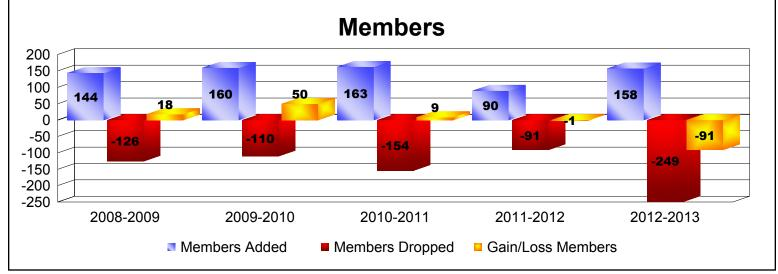
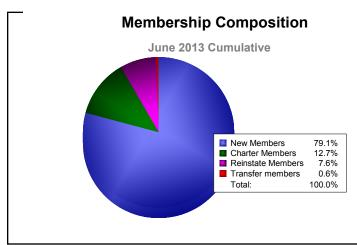
District 110CW

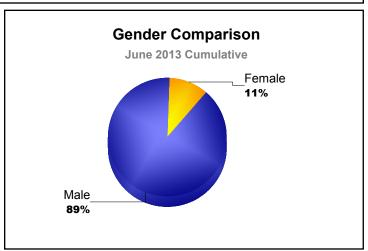
As of June 2013 Cumulative

Year	New Clubs	Dropped Clubs	Gain/ Loss Clubs	New Members	Charter Members	Reinstate Members	Transfer Members	Total Member Added	Total Members Dropped	Gain/ Loss Members
2008-2009	1	0	1	121	21	1	1	144	-126	18
2009-2010	2	0	2	107	42	3	8	160	-110	50
2010-2011	1	0	1	134	25	2	2	163	-154	9
2011-2012	0	0	0	90	0	0	0	90	-91	-1
2012-2013	1	0	1	125	20	12	1	158	-249	-91
Average	1	0	1	115	22	4	2	143	-146	-3









MBR0065 Page 1 of 1 9/12/2013 11:17:17AM